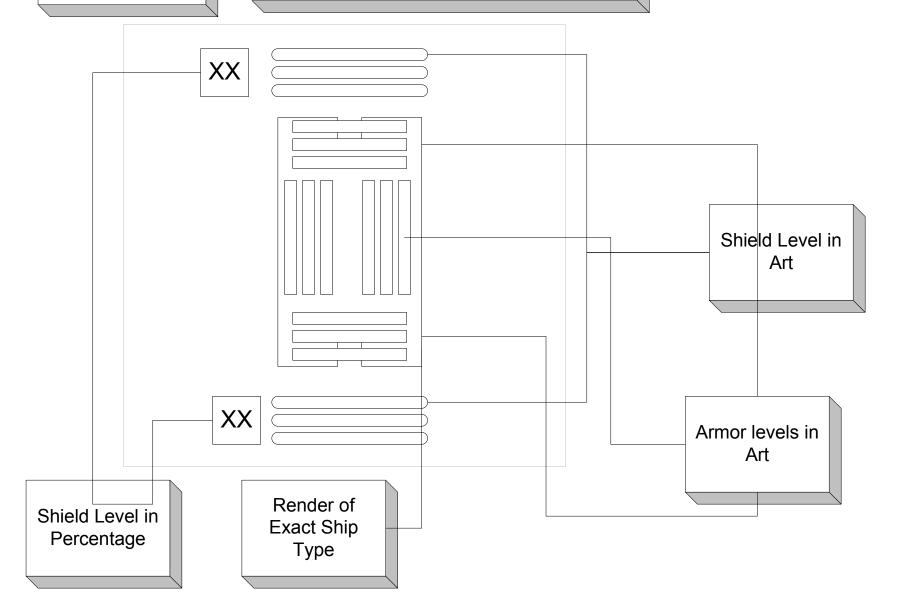


Target Armor/Shields

Player will be Vertically oriented to differentiate from Target

Player - Armor/ Shields



(P) Power Distribution

- (C) CommOptions
- (D) Damage Display
- (S) Shield Configuration

Player - Input Window

Power Distribution

Comm Options

Damage Display

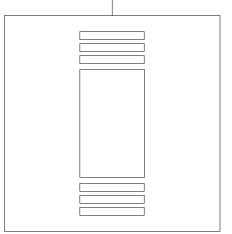
Shield Configuration

Comm Options

- (1) Wingman1
- (2) Wingman2
- (3) Target
- () Wingman ()
- (1) Break and Attack
- (2) Form on my wing
- (3) Help me out here
- (4) Attack my target
- (5) Keep radio silecne
- (6) Never Mind

DAMAGE REPORT

Shields 60% Engines 50% Guns 25% Radar 25%



Holding down (P) will bring up the Power Distribution meter. Moving the joystick to the corners will change the power distribution to the value the stick is left.

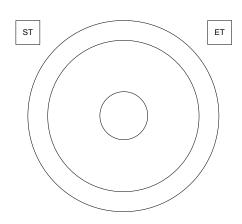
Pressing (C) will bring up the Comm options. At this point, the selections will be made by pressing the 1-top number keys. The functionality will remain as in previous Wing Commanders.

This is a visual display of what systems are damaged/destroyed, and should indicate to the player that the systems that are damaged are being repaired.

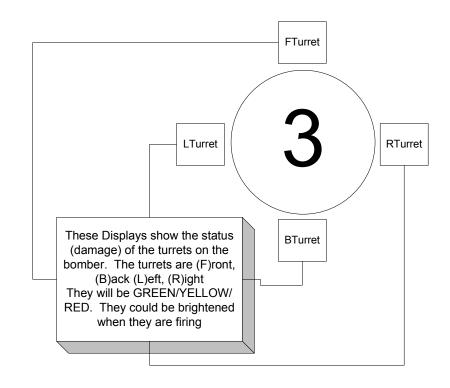
This display (accessed by pressing S) shows the status of the shields. **Holding down** (S) will allow the player to change the distribution of the shields.

Radar - Persistent Display, the radar will act as in previous Wing Commanders

Radar



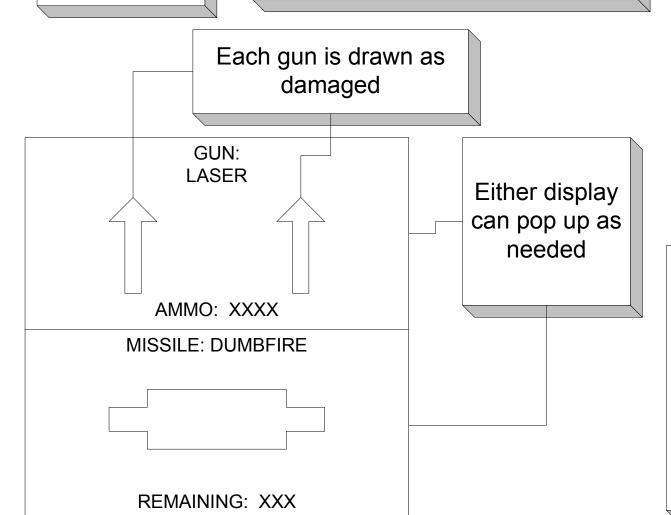
Persistent display, the radar will act as in previous Wing Commanders. Central circle is player's view cone, quads are to the sides of player, outer ring is behind player.



Each display can be brought up separately.

- (G) Guns
- (W) Weapons

Guns and Missile Display

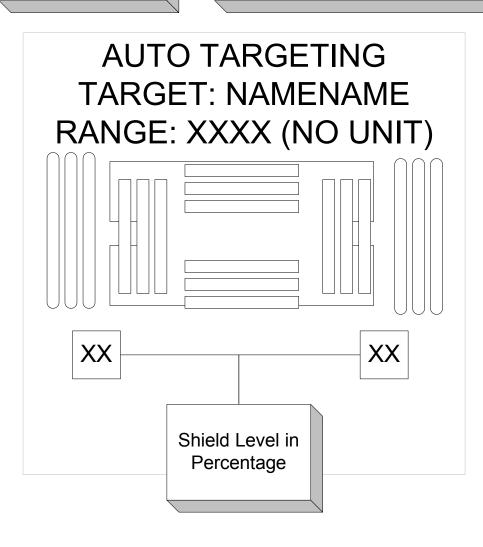


If FULL GUNS are selected, there will be an ICON - not all the individual guns.

If FULL SALVO is selected, there will be an ICON - not all the individual missiles.

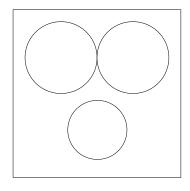
Target will be Horizontally oriented to differentiate from Player

Target - Armor/ Shields



This is where the incoming comms will be played. It can have a border, but will be turned off if not in use.

Comm Video Playback



Camera will switch between:
Target Cam
Rear Cam
Missile Cam
Bomb Cam (if on a Bomber)

Camera View

